Comprehension



Narrative Text Structure

C.002

Compare-A-Character



Objective

The student will identify similarities and differences between characters.



Materials

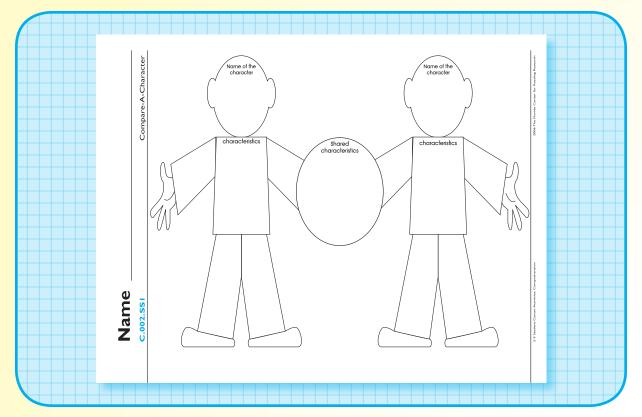
- Narrative text Choose text within students' instructional-independent reading level range.
- Character comparison student sheet (Activity Master C.002.SS1)
- Pencil



Activity

Students compare characters using a graphic organizer.

- 1. Place text at the center. Provide the student with a student sheet.
- 2. The student reads the text.
- 3. Names the two main characters in the story and writes each name at the top of the
- 4. Writes specific character attributes under the names of the characters and then writes the shared characteristics in the circle between the two figures.
- 5. Teacher evaluation

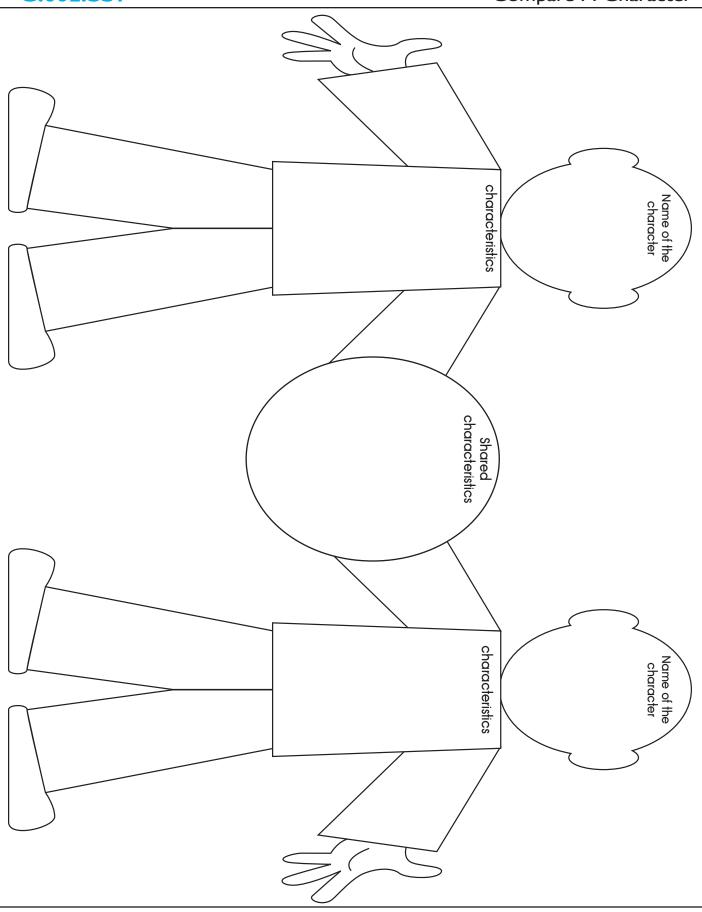




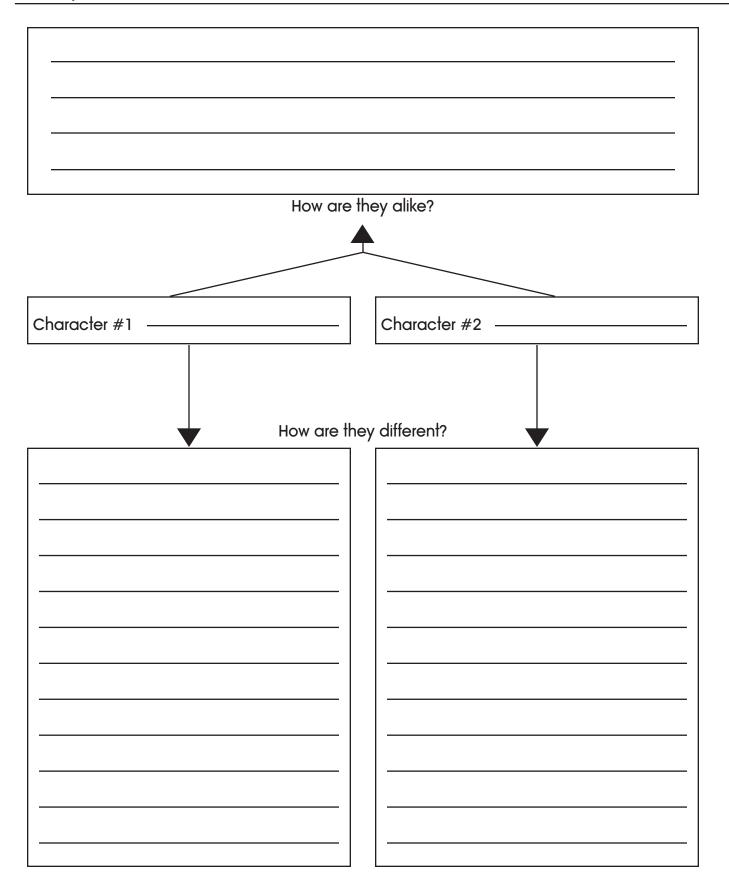
Extensions and Adaptations

- Use other graphic organizers to compare characters (Activity Master C.002.SS2).
- Compare characters in two different stories (Activity Master C.002.SS3).

C.002.SSI



C.002.SS2



Compare-A-Character

C.002.SS3

Character A		Character B
	Shared Characteristics	
	•	
	•	
	•	
	•	
	•	